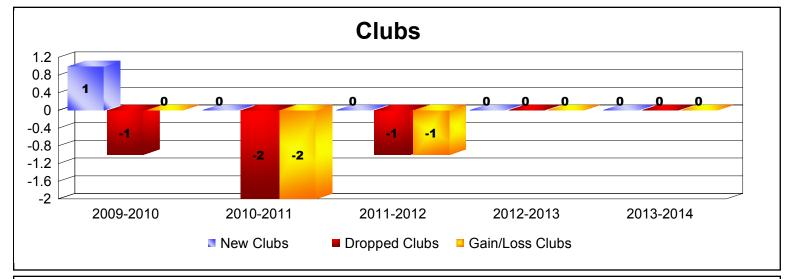
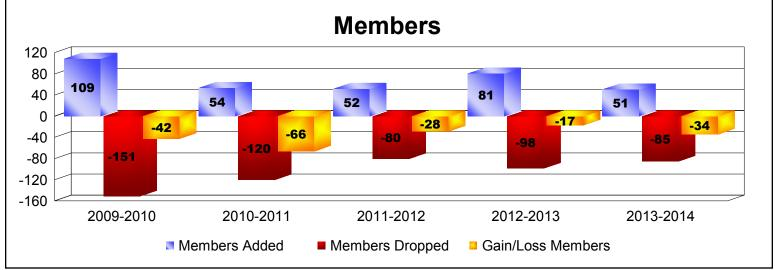
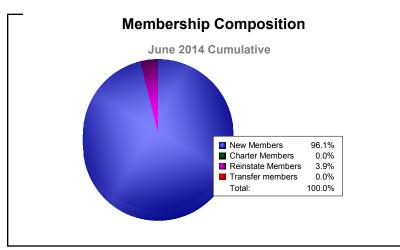
District 11 C2

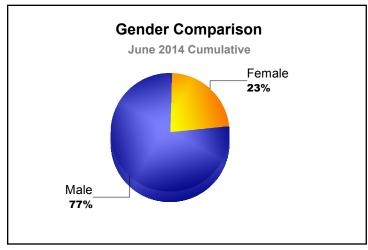
As of June 2014 Cumulative

Year	New Clubs	Dropped Clubs	Gain/ Loss Clubs	New Members	Charter Members	Reinstate Members	Transfer Members	Total Member Added	Total Members Dropped	Gain/ Loss Members
2009-2010	1	-1	0	80	23	1	5	109	-151	-42
2010-2011	0	-2	-2	46	0	2	6	54	-120	-66
2011-2012	0	-1	-1	45	0	4	3	52	-80	-28
2012-2013	0	0	0	75	0	3	3	81	-98	-17
2013-2014	0	0	0	49	0	2	0	51	-85	-34
Average	0	-1	-1	59	5	2	3	69	-107	-37









MBR0065 Page 1 of 1 9/2/2014 12:32:03PM